Fiducian Growth Fund

Monthly Report - July 2023



Fund description

The Fiducian Growth Fund has a large allocation to growth style assets and is diversified between managers and countries, utilising the Fiducian "Manage the Manager" system that aims to achieve superior returns with reduced risk.

Over the long term, the Fund is expected to generate higher returns than funds with a lower allocation to growth assets, but will also be exposed to capital losses when markets turn down.

The Fund is suitable for investors seeking good long term capital growth with possible short term volatility. The recommended holding period is at least 7 years.

Fund facts

Portfolio manager: Conrad Burge

ARSN: 093 543 241 **APIR code:** FPS0004AU

Benchmark: Morningstar Multisector Growth Median

Current fund size: \$328 million (July 2023)

Management cost: 0.99%

Total management costs: 1.08%

Application/Exit fee: Nil Inception Date: March 1997



0% 10% 20% 30% 40% 50%

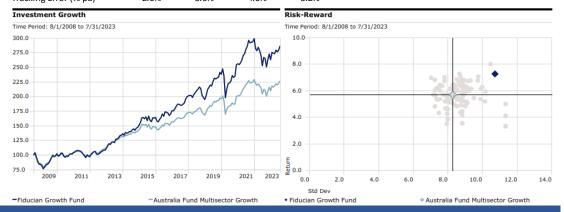
Performance and Risk

After f	ee reti	ırns as	at 31	luly	2023

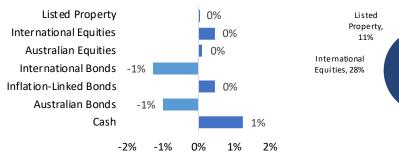
Arter ree returns as	at 31 July 2023							
	1 Mth	3 Mth	6 Mth	1 Yr	3 Yrs	5 Yrs	7yrs	10 Yrs
Fund	2.5%	2.7%	3.9%	7.5%	8.2%	6.2%	7.4%	8.5%
Index	2.0%	2.5%	4.1%	7.0%	7.1%	5.0%	5.8%	6.3%
Excess	0.5%	0.2%	-0.1%	0.5%	1.1%	1.2%	1.6%	2.2%
Ranking				56/173	31/169	15/157	4/151	2/142

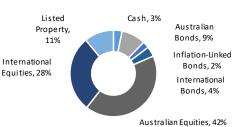
Risk Exposure

	1 Yr	3 Yrs	5 Yrs	10 Yrs	
Fund Volatility (Std Dev %)	11.1%	11.1%	13.1%	10.6%	
Benchmark (Std Dev %)	9.1%	8.2%	9.6%	7.8%	
Beta	1.08	1.13	1.15	1.13	
Tracking Error (% na)	2.6%	3.6%	4.0%	3.2%	



Tactical tilts and current asset weights





Fiducian Growth Fund

Monthly Report - July 2023



Market Commentary and Outlook

Economic data was largely positive in July, as inflation measures in both the US and Australia showed larger than expected declines, although current inflation rates remain above central bank targets. Additionally, US economic growth over the June quarter was better than market expectations, raising hopes of a so-called 'soft landing' for the US economy.

However, the global economy continues to face challenges. Manufacturing activity is still contracting in most advanced economies, consumer confidence remains low and employment data has been too strong (adding upwards pressure on inflation).

Overall, this backdrop was positive for markets. The broad US market (S&P 500 index) gained 3.1% and the Australian market (ASX 200 index) rose 2.9% for the month. The listed property sector gained 3.8%, and bonds also recorded a small positive return. Most commodity prices increased during the month, with the oil price rising by 16%.

Looking ahead, geopolitical risks, alongside elevated interest rates and slower economic growth this year, represent potential headwinds for markets. The International Monetary Fund (IMF) recently made a minor upgrade to its economic forecasts, with global growth now expected to be 3.0% in both 2023 and 2024. The IMF expects growth rates to remain slightly below long-term trend levels for some time. However, in broad terms, share markets continue to appear more attractive than most other investment opportunities.

Fund Commentary

The Fund outperformed its benchmark in July, returning 2.5% compared to the median manager return of 2.0%. Over the 12 months to the end of July, the Fund generated a return of 7.5%.

Most asset classes finished the month higher, with gains seen in listed property, Australian shares and International shares. Bonds and cash generated small positive returns.

The Fund has a neutral exposure to equities and property, as relatively attractive valuations are offset by rising interest rates and a slowing economy. Additionally, an overweight position is still held in cash relative to bonds, although this position has been reduced in recent months.

In the Morningstar Multisector Growth Category, the Fiducian Growth Fund returns were ranked 56th out of 173 funds over one year, 15th out of 157 funds over five years, and 2nd out of 142 funds over the ten year period to 31 July 2023.

Managers and weights

Asset Class	Fund Manager	Weight
	Solaris	7.2%
	Fidelity	6.5%
Australian Equities 41.6%	Bennelong	6.7%
Australian Equities 41.0%	L1 Capital	7.0%
	Ausbil Dexia	8.5%
	Pendal	5.9%
	Franklin Templeton	6.9%
	Challenger	8.6%
	Wellington	3.2%
	Wellington Value	5.8%
	State Bank of India	0.3%
International Equities	Sundaram	0.5%
27.9%	Tata	0.3%
	EquiPoise	0.1%
	Vanguard	0.5%
	Wellington Technology	0.9%
	Wellington Biotechnology	0.3%
	Nordic Technology	0.4%
	BlackRock	1.1%
Listed Property 10.9%	Phoenix	5.2%
	Principal	4.6%
	Perpetual Fixed Interest	3.0%
Australian Bonds 9.0%	BlackRock	0.1%
	Challenger	6.0%
Inflation Linked Bonds 2.5%	Challenger	2.5%
International Bonds 3.7%	BlackRock	3.7%
Cash 4.4%	BlackRock	2.0%
Ca311 4.470	Cash	2.4%

Top stock holdings

Top Australian Stocks	Industry	Weight
BHP Group	Diversified Metals & Mining	8.9%
CSL Limited	Biotechnology	6.9%
Commonwealth Bank	Diversified Banks	5.1%
Santos Limited	Oil & Gas	4.3%
James Hardie Industries	Construction Materials	3.9%
National Australia Bank	Diversified Banks	3.3%
Qbe Insurance	Insurance	3.3%
Qantas Airways Ltd	Passenger Airlines	3.0%
Macquarie Group Ltd	Diversified Capital Markets	2.9%
Bluescope Steel Limited	Steel	2.8%

Top International Stocks	Industry	Weight
Alphabet Inc	Interactive Media	2.1%
Humana Incorporated	Managed Health Care	1.7%
Visa Incorporated	Data Processing Services	1.6%
Broadridge Finance	Data Processing Services	1.6%
Charles River	Life Sciences Tools	1.6%
Equinix Inc	Specialized REITs	1.5%
Danaher Corp	Life Sciences Tools	1.5%
Zscaler Inc	Systems Software	1.5%
Amadeus IT Group	Hotels Resorts	1.5%
Zebra Technologies	Electronic Equipment	1.5%

Fiducian Investment Management Services Limited

Issued by Fiducian Investment Management Services Limited ABN 28 602 441 814 AFS Licence number 468211. This document provides general information only. It does not have regard to your objectives, financial situation or needs. We recommend that you seek financial planning advice, and consider whether this investment is appropriate to your objectives, financial situation and needs before making any investment decision.

The information has been compiled from sources considered reliable, but is not guaranteed. Past performance is not indicative of future performance and we do not

The information has been compiled from sources considered reliable, but is not guaranteed. Past performance is not indicative of future performance and we do not guarantee the performance of the Fund or any specific rate of return. Potential investors should also obtain and consider the relevant Target Market Determination (TMD) and Product Disclosure Statement (PDS) (available from your financial adviser and via fiducian.com.au) before making a decision about whether to acquire or continue to hold any financial product.

The Morningstar Čategory rankings have the Morningstar Australia Multisector Aggressive Category for Ultra Growth Fund, Multisector Moderate Category for Capital Stable Fund, and Multisector Growth Category for the Balanced and Growth Fund. Source: Morningstar Direct, Performance Report as of 10.8.2023 ©2023 Morningstar, Inc. All rights reserved. Neither Morningstar, its affiliates, nor the content providers guarantee the data or content contained herein to be accurate, complete or timely nor will they have any liability for its use or distribution. This report or data has been prepared for clients of Morningstar Australasia Pty Ltd (ABN: 95 090 665 544, AFSL: 240892) and/or New Zealand wholesale clients of Morningstar Research Ltd, subsidiaries of Morningstar, Inc. Any general advice has been provided without reference to your financial objectives, situation or needs. For more information refer to our Financial Services Guide at www.morningstar.com.au/s/fsg.pdf. You should consider the advice in light of these matters and if applicable, the relevant Product Disclosure Statement before making any decision to invest. Morningstar's publications, ratings and products should be viewed as an additional investment resource, not as your sole source of information. Morningstar's full research reports are the source of any Morningstar Ratings and are available from Morningstar or your adviser. Past performance does not necessarily indicate a financial product's future performance. To obtain advice tailored to your situation, contact a financial adviser.