# Fiducian Global Smaller Companies and Emerging Markets Equities Fund



Monthly Report - January 2024

## Fund description

The Fund provides investors with the opportunity to combine investments in developed market small cap equities with investments in emerging market equities. Smaller companies in developed markets have shown superior long-term growth when compared with their larger peers. Emerging markets funds invest in developing countries and offer investors the opportunity to benefit from the significant growth potential inherent in many of these economies.

It is expected that by diversifying between these two segments of the international share market, investors could be somewhat cushioned against unexpected volatility and loss of capital that any one country's market, industry sector or individual share could generate. However, while this Fund could deliver high returns over the long term, it could also show periods of significant volatility.

The Fund utilises the Fiducian "Manage the Manager" process, selecting funds that provide diversification among different management styles, geographies and sectors.

It is recommended that investment in this Fund be undertaken for at least nine years. International share investment can be volatile over the short-term.

### Fund facts

Portfolio manager: Conrad Burge

**ARSN:** 093 543 849 **APIR code:** FPS0009AU

**Benchmark:** 50/50 MSCI EM/MSCI Small Cap

Current fund size: \$141 million (January 2024)

Management cost: 1.28% Total management costs: 1.33%

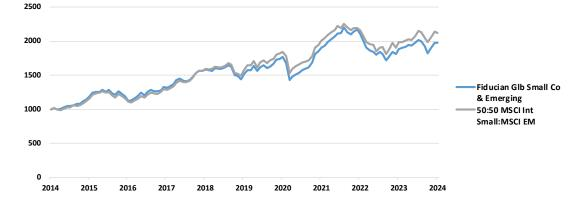
Application/Exit fee: Nil Inception Date: February 1999

Manager Value Core Growth EM Si
Fidelity
Vanguard Emerging
Fiducian India
Vanguard Global Small Cap
Royce Global Small Cap

### Performance and Risk

After fee returns as at 31 January 2024									
	1 Mth	3 Mth	6 Mth	1 Yr	3 Yrs	5 Yrs	7yrs	10 Yrs	
Fund	-1.1%	7.0%	-3.1%	3.3%	1.3%	5.3%	5.8%	6.9%	
Index	-0.7%	6.9%	-1.3%	6.9%	1.8%	6.2%	7.5%	7.8%	
Excess	-0.4%	0.1%	-1.8%	-3.6%	-0.5%	-0.9%	-1.7%	-0.9%	

Risk Exposure								
	1 Yr	3 Yrs	5 Yrs	10 Yrs				
Fund Volatility (Std Dev %)	9.3%	10.0%	12.3%	10.9%				
Benchmark (Std Dev %)	8.5%	9.8%	11.7%	10.3%				
Beta	0.94	0.92	0.99	1.00				
Tracking Error (% pa)	3.2%	3.8%	3.3%	3.1%				

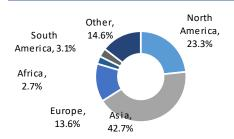


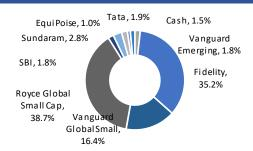
# Fiducian Global Smaller Companies and Emerging Markets Equities Fund



Monthly Report - January 2024

### Geographic exposures and current manager weights





### Market Commentary and Outlook

The elevated rates of inflation observed across most of the world in the past two years have shown continued signs of moderating, as restrictive monetary policy has been proving effective in returning inflation rates back towards the target levels of most central banks. However, better than expected economic growth data in many parts of the world has made the timing of potential interest rate cuts less certain.

Global equity market performance was mixed in January. In the US, the broad market (S&P 500 index) gained 1.6%, and the Australian stock market (ASX 200 index) gained 1.2%. Emerging markets were broadly lower, led by declines in China (-6.3%). Fixed income returns were flat, and the Australian dollar declined by 3.3% against the US dollar.

Looking ahead, monetary policy could become less restrictive this year, which could be positive for markets. However, geopolitical risks, alongside slower economic growth in the coming year represent potential headwinds. The International Monetary Fund (IMF) recently updated its economic outlook, and is now forecasting global growth to be 3.1% in 2024. This is above previous estimates, but still below the long-term trend rate of growth. In broad terms, share markets continue to appear more attractive than most other investment opportunities.

#### **Fund Commentary**

The Fund declined by 1.1% in January, which was below the composite benchmark return of -0.7%. For the 12 months to the end of January, the Fund rose by 3.3%, which compared to the 6.9% return of the benchmark.

The MSCI Global Small Cap index gained 0.4% in January (in AUD), which was below the performance of the global large cap index, which gained 4.5% (in AUD).

The MSCI Emerging Markets Index declined by 1.6% during the month. Asian markets were weaker over the month, led by a large decline in the Chinese market (-6.3%).

Despite a rebound in recent months, global small cap indices have seen broad market valuations (notably 1-year forward price to earnings ratios) decline to levels that are now low in historical terms and appear attractive relative to other investment opportunities.

Currently, the Fund has an overweight position in global small caps (54%) relative to emerging markets (45%). Global small caps have underperformed large caps over the previous year, and emerging markets have underperformed developed markets. Regionally, the largest exposures are Asia (largely emerging markets) followed by North America and Europe (predominantly global small caps).

#### **Fiducian Investment Management Services Limited**